ADLER - An efficient Hessian-based strategy for adaptive learning rate

Dario Balboni¹ and Davide Bacciu²

- 1- Scuola Normale Superiore Data Science Department Piazza dei Cavalieri 1, Pisa - Italy
- 2- University of Pisa Computer Science Department Largo Bruno Pontecorvo 3, Pisa - Italy

Abstract. We derive a sound positive semi-definite approximation of the Hessian of deep models for which Hessian-vector products are easily computable. This enables us to provide an adaptive SGD learning rate strategy based on the minimization of the local quadratic approximation, which requires just twice the computation of a single SGD run, but performs comparably with grid search on SGD learning rates on different model architectures (CNN with and without residual connections) on classification tasks, which makes the algorithm a promising first step toward obtaining hyperparameter-free optimization of deep learning models, and also reduces the energy impact of training. We also compare the novel approximation with the Gauss-Newton approximation.

1 Introduction

Recent improvements in Deep Learning have been coupled with huge energy expenses generated by the procedures needed to train large models [5]: for example, the common practice of employing grid search over the model hyperparameters is responsible for a multiple-fold increase.

Hyperparameter-free optimization is a yet under-explored research direction with huge potential benefits for the development of wasteless deep learning, especially if applied to widely popular learning algorithms and without sacrificing performance. In this context, Stochastic Gradient Descent (SGD) is at the core of most deep learning models that are trained daily. We take a first step towards removing hyperparameters from SGD, by introducing an adaptive learning rate strategy that leverages a novel positive semi-definite (PSD) approximation to the Hessian of popular supervised optimization problems in deep learning models.

2 Algorithm Description

2.1 Empirical Risk Minimization in Deep Learning

Consider the typical Empirical Risk Minimization (ERM) setting in supervised learning, where we are given a set S of n examples $(x_i, y_i) \in X \times Y$ sampled i.i.d. from an unknown probability distribution $\mathcal{D} \in \mathcal{P}(X \times Y)$, a parametric function $f: X \times \Theta \to Y$ and a loss function $\ell: X \times Y \times Y \to \mathbb{R}$; we are interested in the

ESANN 2024 proceedings, European Symposium on Artificial Neural Networks, Computational Intelligence and Machine Learning. Bruges (Belgium) and online event, 9-11 October 2024, i6doc.com publ., ISBN 978-2-87587-090-2. Available from http://www.i6doc.com/en/.

parameters $\theta \in \Theta$ that results in the smallest possible empirical loss, i.e.

$$h_S(\theta) := \frac{1}{|S|} \sum_{(x,y) \in S} \ell(x, y, f(x, \theta)).$$

To set some notation, let us define $F_S: \Theta \to Y^{\otimes n}$ as the evaluation of f over all examples in S, i.e. $F_S(\theta) := (f(x_1, \theta), \dots, f(x_n, \theta)); \mathcal{L}_S: Y^{\otimes n} \to \mathbb{R}$ by $\mathcal{L}_S(\hat{y}_1, \dots, \hat{y}_n) := \frac{1}{n} \sum_{k=1}^n \ell(x_k, y_k, \hat{y}_k)$, and $h_S(\theta) := \mathcal{L}_S(F_S(\theta))$. This view clearly separates the two functions \mathcal{L} and F which have different

This view clearly separates the two functions \mathcal{L} and F which have different properties: F can be seen as an overparameterization of the "real" objective function, is randomly initialized and thus amenable to techniques related to the central limit theorem, while \mathcal{L} is typically convex, and with its minimum value attained at $\hat{y}_k = y_k$, so that it is amenable to classical optimization techniques.

2.2 Proposed Hessian Approximation

It is a matter of simple calculations to rewrite the Hessian of h_S as

$$\frac{\partial^2 h(\theta)}{\partial \theta_i \partial \theta_j} = \sum_{\mu\nu} \frac{\partial F_{\mu}(\theta)}{\partial \theta_i} \frac{\partial^2 \mathcal{L}(F(\theta))}{\partial F_{\mu} \partial F_{\nu}} \frac{\partial F_{\nu}(\theta)}{\partial \theta_j} + \sum_{\mu} \frac{\partial \mathcal{L}(F(\theta))}{\partial F_{\mu}} \frac{\partial^2 F_{\mu}(\theta)}{\partial \theta_i \partial \theta_j}
= \nabla F(\theta)^T \nabla^2 \mathcal{L}(F(\theta)) \nabla F(\theta) + \nabla \mathcal{L}(F(\theta)) \cdot \nabla^2 F(\theta),$$

where the indices μ, ν range over the output dimensions of F.

Let us assume, as it commonly happens, that the last network layer is sampled independently of others from a zero mean distribution and the network output is linear in it. Multiple theoretical intuitions suggest dropping the last term:

- 1. For wide networks, the spectral norm of $\nabla^2 F(\theta)$ in a ball around the random initialization is $O(1/\sqrt{m})$, where m is the width of the network, while the first term is O(1) [4, Section 4.2, Theorem 5]. Thus the second term is a perturbation, the more negligible the wider the network is.
- 2. By overparameterization of the F map, we expect the optimization progress to overfit the training dataset, thus ensuring that $\lim_{t\to\infty} \nabla \mathcal{L}(F(\theta_t)) = 0^3$.
- 3. Assume the loss function ℓ to be \mathcal{D} -symmetric in the third variable⁴, i.e.

$$\forall \hat{y} \quad \mathbb{E}_{(x,y)\sim\mathcal{D}}[\ell(x,y,\hat{y})] = \mathbb{E}_{(x,y)\sim\mathcal{D}}[\ell(x,y,-\hat{y})].$$

¹As the employed networks typically have more parameters than the number of examples on which they are trained, and are thus able to completely overfit the training set.

²This is the case for example in categorical cross-entropy and in mean squared error.

³This is particularly important (but it also holds more generally) as it ensures a proper recovery of the correct Hessian near the minimum, and thus enables a faithful optimization.

⁴Consider for example a regression task with MSE loss, with the target symmetric around zero. In other cases, a constant shift to the loss function ensures the argument holds.

Then, by the zero-mean random distribution of the last layer, we expect $\hat{y} = f(x, \theta)$ at initialization to be distributed randomly around zero irrespective of x, and thus $\mathbb{E}_{(x,y)\sim\mathcal{D}}\left[\frac{\partial}{\partial \hat{y}}\ell(x,y,f(x,\theta))\right] = 0$, and cancellations are expected to occur between the second term weights $\nabla \mathcal{L}(F(\theta))^5$.

Thus the approximation $\nabla^2 h_S(\theta) \simeq Q_S(\theta) := \nabla F_S(\theta)^T \nabla^2 \mathcal{L}_S(F_S(\theta)) \nabla F_S(\theta)$ is exact in limit settings⁶, and sound in typical cases due to the expected cancellations in the second term; moreover, the approximation is PSD⁷ as $\nabla^2 \mathcal{L}(F(\theta))$ is PSD because of the convexity of \mathcal{L} .

The presented approximation provides a Hessian that doesn't necessarily vanish as the optimization progresses, in contrast with the Gauss-Newton method⁸, and enables it to better follow the local geometry of the optimization problem.

2.3 Per-minibatch Computation of the Learning Rate

Consider a random minibatch $I \subseteq S$ and the update equation $\theta' = \theta - \eta \nabla h_I(\theta)$: we want to search for the η minimizing $h_I(\theta')$, that we approximate as

$$\underset{n}{\operatorname{argmin}} \ h_I(\theta) - \eta \nabla h_I(\theta)^T \nabla h_I(\theta) + \frac{1}{2} \eta^2 \nabla h_I(\theta)^T Q_I(\theta) \nabla h_I(\theta),$$

from which the optimal learning rate is $\eta(\theta) := \frac{\nabla h_I(\theta)^T \nabla h_I(\theta)}{\nabla h_I(\theta)^T Q_I(\theta) \nabla h_I(\theta)}$.

A difficulty in a direct application of the above formula is the high variance of the obtained estimates for the learning rate, especially problematic in later optimization phases; we thus consider an exponentially weighted average between different mini-batches approximations of the learning rate⁹. Let us call η_k the approximation for the k-th minibatch; the proposed effective rate is $\hat{\eta}_k := \exp((\sum_{i=0}^k \beta^{k-i} \log \eta_i)/(\sum_{i=0}^k \beta^{k-i}))^{10}$, where $\beta \in [0,1]$ is a parameter determining how much earlier estimates are considered¹¹.

For clarity of exposition, Algorithm 1 details the full algorithm pseudo-code.

⁵A more careful analysis can be made by using the Gradient Independence Assumption [8].

⁶Both on very wide networks (and NTK [3]) and on all networks at empirical convergence.

⁷It is important that the approximation is PSD as this ensures that the taken direction is a descent direction, and enables the usage of Conjugate Gradient Descent [2] on the objective.

⁸Which approximate the Hessian using $\nabla \mathcal{L}(F(\theta))^T \nabla \mathcal{L}(F(\theta))$ instead of $\nabla^2 \mathcal{L}(F(\theta))$.

⁹The underlying intuition is that gradient steps become smaller as training progresses, and thereby the local curvature becomes more stable from one minibatch to the next one, which enables a simple averaging procedure to aggregate the information contained in multiple minibatches without a strong need to increase the mini-batch size.

¹⁰Since the denominator $\nabla h_I(\theta)^T Q_I(\theta) \nabla h_I(\theta)$ can be arbitrarily near zero, we need to average the *logarithms* of η_k , as this better reflects the variations expected in different estimates.

In contrast, in the Gauss-Newton approximation, we average the η_k as they are, since in that case the denominator is with very high probability strictly greater than zero, and the distribution of the learning rates can be suitably approximated by a Gaussian distribution.

¹¹Ideally, we would like to have different $\beta_k \to 1^-$, since at the start of the optimization earlier estimates aren't much informative due to large steps, while near the optimization end values of $\beta \simeq 1$ are optimal to ensure full usage of the information contained in each minibatch.

We suggest $\beta = 0.99$ as a good fixed value ensuring a decent tradeoff between being fast enough at the start and reach of the best end results; we leave β -autotuning to future research.

```
inputs
     S := \{(x_i, y_i) \in X \times Y\}_{i=1}^n ;
                                                                                         // Input dataset
     \theta_0 \in \Theta;
                                                                                  // Initial parameter
     b \in \mathbb{N};
                                                                        // Size of the minibatches
     \beta \in (0,1) = 0.99;
                                                  // Discount factor in exponential mean
     \varepsilon = 1e-10:
                                                        // Hessian Regularization Parameter
initialization: c_0 \leftarrow 0.0, s_0 \leftarrow 0.0
for k \leftarrow 0 to \infty do
     I \leftarrow \mathtt{Sample}(S, b);
                                                      // Sample minibatch from the dataset
     G \leftarrow \nabla h_I(\theta_k);
                                                            // Backward pass on the minibatch
     v \leftarrow \nabla F_I(\theta_k)^T G;
                                                     // Minibatch jacobian-vector product
    v \leftarrow \nabla F_{I}(b_{k}) G,
Q \leftarrow \nabla^{2} \mathcal{L}_{I}(F_{I}(\theta_{k}));
\eta \leftarrow (G^{T}G)/(v^{T}Qv + \varepsilon G^{T}G);
s_{k+1} \leftarrow \beta s_{k} + \log \eta;
c_{k+1} \leftarrow \beta c_{k} + 1.0;
\hat{\eta} \leftarrow \exp(s_{k+1}/c_{k+1});
                                                             // Minibatch per-example hessian
                                                                           // Minibatch LR estimate
                                                                                 // LR estimate update
                                                                                // Denominator update
                                                                                           // Effective LR
     \theta_{k+1} \leftarrow \theta_k - \hat{\eta}G;
                                                                                    // Parameter update
end
```

Algorithm 1: ADaptive LEarning Rate SGD

3 Experimental Results

To validate the effectiveness of the proposed algorithm, we perform experiments on Convolutional architectures with and without residual connections and on Vision Transformers (ViT)¹² [1] of different widths and number of layers, different activation functions, and different random seeds, totaling more than one hundred variations¹³. For each network variation, we compare: (i) the best result of a cost-intensive grid search over ten SGD learning rates¹⁴ ranging in logarithmic scale from 1e–5 to 3e–1; (ii) our algorithm (ADLER) with $\beta=0.99, \varepsilon=1e-10$; and (iii) Gauss-Newton approximation (GN) with $\beta=0.99$.

For a fair comparison, we compare ADLER to other first-order algorithms operating over an efficient approximation of the local geometric structure. We don not compare ADLER with ADAM, as the latter has both a form of momentum and a preconditioner, which are not considered by our algorithm.

Figure 1 and Table 1 show that ADLER performs much better than the Gauss-Newton approximation; moreover, it is on par with SGD grid search for CIFAR10 and achieves a better performance on CIFAR100. Accuracy performance apart, the method is quite effective in terms of the optimization of the given objective function, as it can be appreciated from the logarithmic slope of the training loss compared to the other methods (Figure 1).

Infact, the method is so effective at optimization that we see that the test loss starts to increase dramatically after the first ten epochs, while at the same time

¹²The used networks are trained without momentum nor weight decay as this would prevent a proper comparison; this explains why the obtained results aren't SOTA.

¹³The full code and the experiment data are available at gitlab.com/dbalboni/ADLER.

¹⁴As our method does not have momentum terms, we only compare against naive SGD.

Models	Activation	ADLER	$\mathbf{G}\mathbf{N}$	SGD
CNN+ResNet	relu	$\textbf{0.399} \pm \textbf{0.026}$	0.303 ± 0.034	0.304 ± 0.056
CNN+ResNet	sigmoid	0.312 ± 0.081	0.357 ± 0.062	$\textbf{0.360}\pm\textbf{0.022}$
CNN+ResNet	anh	$\textbf{0.364}\pm\textbf{0.040}$	0.337 ± 0.031	0.339 ± 0.019
ViT	relu	$\textbf{0.268}\pm\textbf{0.007}$	0.219 ± 0.033	0.240 ± 0.007
ViT	sigmoid	$\textbf{0.270}\pm\textbf{0.004}$	0.212 ± 0.042	0.231 ± 0.039
ViT	anh	$\textbf{0.245}\pm\textbf{0.024}$	0.213 ± 0.037	0.238 ± 0.023

Table 1: Final accuracy for CIFAR100 under different activations and models.

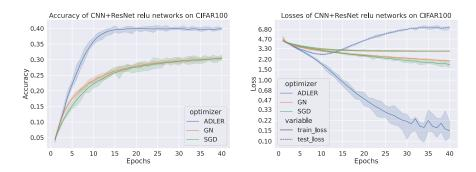


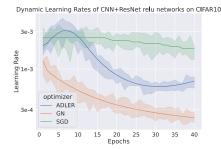
Fig. 1: Evolution of ReLU networks accuracy and training loss on CIFAR100; optimizers are shown in different colors with shaded 95% confidence intervals.

the accuracy performance stabilizes (Figure 1). We think that this overfitting effect is due to the employment of non-regularized ERM in the sense shown by Soudry et al. [7], and can be mitigated by a policy to increase the mini-batch size in time to obtain more accurate geometrical information.

Let us now analyze the way in which the learning rates are varied throughout the learning epochs: in Figure 2 we can observe that they resemble cyclical learning rate strategies [6]¹⁵ in the case of ReLU networks; moreover we observe that the learning rates produced by GN inexorably decrease with time and are generally smaller than either of the other methods, which hints at the reason underlying its worse overall performance. ADLER achieves a comparable accuracy to grid-search SGD on CIFAR10¹⁶, while it shows a marked performance improvement on the more challenging CIFAR100 dataset (Table 1). While this may seem a contradiction, we think the low performance on CIFAR10 can be due to the fact that on easier problems the local geometry appears flatter and thus the algorithm takes greater steps; these steps may sometimes be so big that the local approximation no longer holds. For this reason, we look forward to integrating a trust-region bound [9] in future extensions.

¹⁵In which learning rates are increased and decreased cyclically throught training.

 $^{^{16}}$ The accuracy of the two methods is less than a standard deviation apart.






Fig. 2: Evolution of learning rates during optimization: for SGD we plot the one achieving the best performance at each epoch, while for the purpose of training, it is actually kept fixed to its grid search value.

4 Conclusions

In this work (1) we have presented an algorithm that relieves practitioners from computational and energy costs of grid search on SGD learning rates, without loss of predictive performance when optimizing popular convolutional architectures and Vision Transformers; (2) we have proposed a sound PSD Hessian approximation that can be easily instantiated in Conjugate Gradient methods, thus enabling to possibly match the performance of accelerated algorithms, and marked a first step towards the removal of hyperparameters from optimization procedures in Deep Learning.

References

- [1] Alexey Dosovitskiy et al. "An image is worth 16x16 words: Transformers for image recognition at scale". In: arXiv preprint arXiv:2010.11929 (2020).
- [2] William W Hager and Hongchao Zhang. "A survey of nonlinear conjugate gradient methods". In: Pacific journal of Optimization 2.1 (2006), pp. 35–58.
- [3] Arthur Jacot et al. "Neural tangent kernel: Convergence and generalization in neural networks". In: Advances in neural information processing systems. 2018, pp. 8571–8580.
- [4] Chaoyue Liu et al. "Loss landscapes and optimization in over-parameterized non-linear systems and neural networks". In: *Applied and Computational Harmonic Analysis* 59 (2022), pp. 85–116.
- [5] Alexandra Sasha Luccioni et al. "Estimating the Carbon Footprint of BLOOM, a 176B Parameter Language Model". In: arXiv preprint arXiv:2211.02001 (2022).
- [6] Leslie N Smith. "Cyclical learning rates for training neural networks". In: 2017 IEEE winter conference on applications of computer vision (WACV). IEEE. 2017, pp. 464– 472
- [7] Daniel Soudry et al. "The implicit bias of gradient descent on separable data". In: Journal of Machine Learning Research 19.70 (2018), pp. 1–57.
- [8] Greg Yang. "Tensor programs ii: Neural tangent kernel for any architecture". In: arXiv preprint arXiv:2006.14548 (2020).
- [9] Ya-xiang Yuan. "A review of trust region algorithms for optimization". In: *Iciam.* Vol. 99. 1. 2000, pp. 271–282.